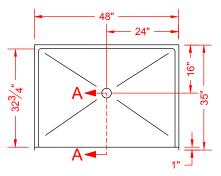
MODEL: P4834B5T*

PERSPECTIVE VIEW - N.T.S.

*ALL ACCESSORIES OPTIONAL

BARRIER FREE



TOP VIEW - SCALE $\frac{3}{8}$ " = 1'-0"

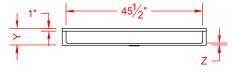


Features:

MODEL # P4834B5T

P4834B2T

- -Molded, one-piece gelcoat/fiberglass shower pan
- -Available in various threshold heights -On all threshold, heights 1-1/2" or taller, no mud set is required
- -On all threshold, heights 1-1/4" or shorter, no mud set is required, but an epoxy adhesive kit is supplied



FRONT ELEVATION - SCALE: $\frac{3}{8}$ " = 1'-0"

*OTHER THRESHOLD HEIGHTS AVAILABLE UPON REQUEST

UNIT THRESHOLD
HEIGHT HEIGHT

Y Z*

5-5/8" 5/8" MIN

7" 2" MAX

* - SEE BACK FOR DETAIL SECTIONS

PRODUCT SPECIFICATIONS:

-Sinlge-piece shower pan shall be constructed of gelcoat/fiberglass -Rough-In: Stud opening + 1/4"-0" Nominal Dimensions.

C.S.I. FORMAT SPECIFICATION TEXT AVAILABLE

PRODUCT INFORMATION:

-Colors: White as standard, others to match any major fixture manufacturer, also available with sprayable solid surface in many colors -Custom curb heights, other than shown, are available (between min. and max.)

OPTIONAL ACCESSORIES:

INSTALLED BY OTHERS:

- -T-shaped WaterStopper kit
- -Semi-permanent threshold adapter
- -No-caulk brass drain

CODES:

Designed and manufactured in compliance with the following standards and codes:
-A.N.S.I. Z124.2 Standards for Plastic Showers

-I.P.C. International Plumbing Code

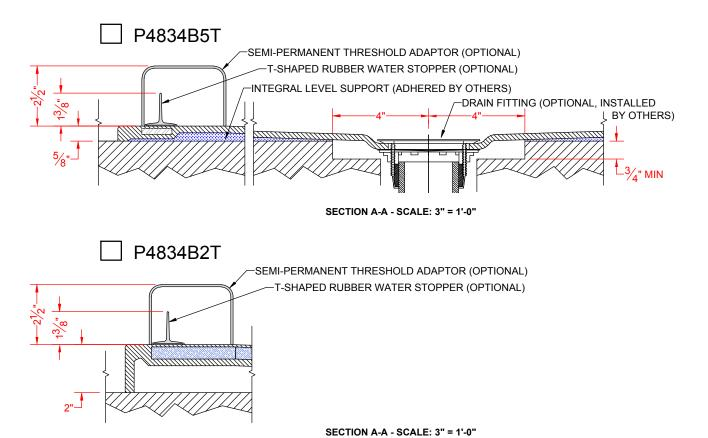
NOTICE OF LIMITATION:

-Adhere to floor as required -Does not meet U.P.C.



We reserve the right to make revisions without notice in the design of fixtures or in packaging unless this right has specifically been waived at the time the order is accepted.

page 1 of 2



OTHER THRESHOLD HEIGHTS AVAILABLE UPON REQUEST