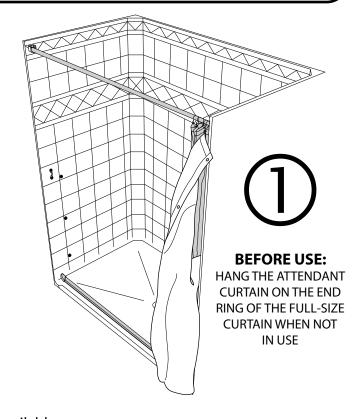


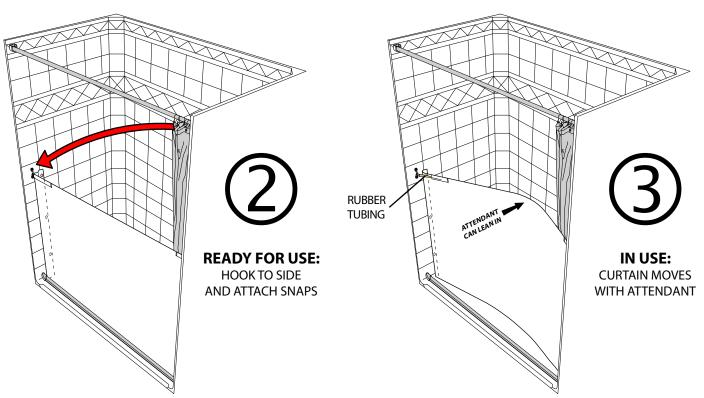
Specifications

Attendant Shower Curtain Standard - White

Attendant Series Shower Curtain, White

- Rubber tubing allows attendant to lean in to assist bather without getting wet
- Material: Vintex SoffTICK Linen 50099-10.5
 - Vintex Safe Guard® Certified
 - Phthalate free
 - Environmentally friendly, no heavy metals as per Safe Guard® certification
 - Elegant linen surface finish
 - Permanent fluid barrier
 - Flame retardant for the life of the fabric
 - Hypo-allergenic, non-irritating
 - Combats bacterial & fungal growth
 - Durable polyester base fabric
 - Light weight
- Color: White
- Porcelain weights sewn into the bottom hem
- Stainless steel hooks, snaps, screws and eye straps
- Sized to fit specific Best Bath models; custom sizes available







Installation Instructions

Attendant Shower Curtain

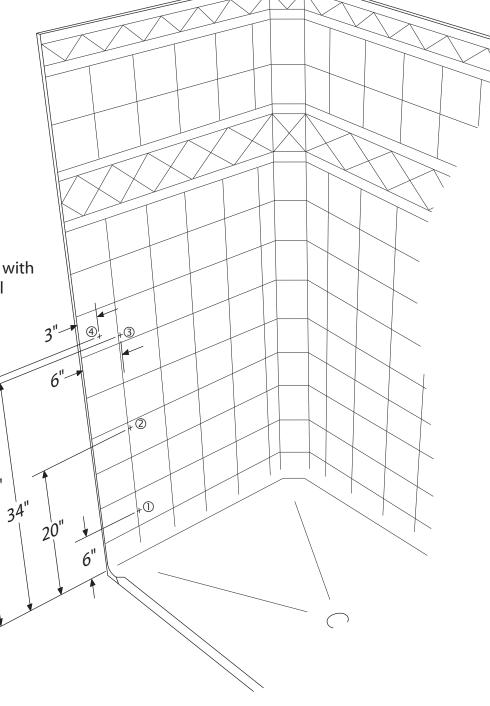


Tools needed:

Drill
1/8" Drill Bit
#2 Phillips Screw Driver
100% Silicone
Paper towel/rag

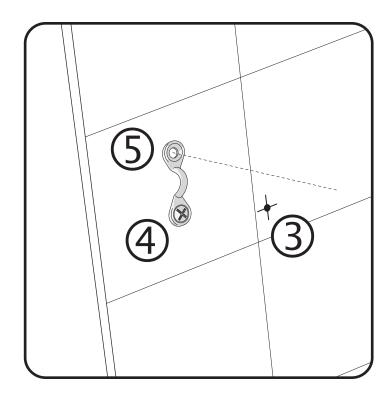
1. Pre-drill holes 1, 2, 3, and 4 with a 1/8" drill bit. Only pre-drill holes 1, 2, and 3 about 1/4" deep for best results.

> MEASURE FROM SHOWER FLOOR,





- 2. Temporarily attach the eye strap with the 1-1/2" screw in hole 4.
- 3. Pre-drill hole 5, then remove the screw from hole 4.



4. Put a small dab of 100% silicone over all holes, and insert the male snaps and the eye strap screws. Wipe away any excess silicone with paper towel or rag.



