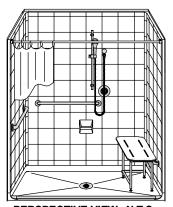
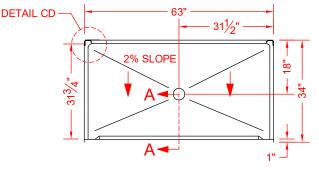
MODEL: 5LES26333A75B.V2*

*ALL ACCESSORIES OPTIONAL



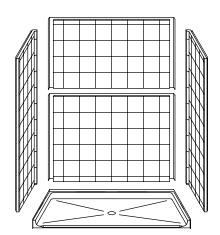


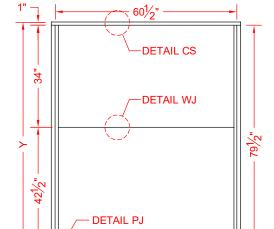
ADA



PERSPECTIVE VIEW - N.T.S. MODEL SHOWN HERE AS:

RIGHT PLUMBING RIGHT SEAT





TOP VIEW - SCALE 3" = 1'-0"

Features:

- -ADA compliant multi-piece roll-in shower -Molded, five-piece gelcoat/fiberglass
- -Molded, five-piece gelcoat/fiberglass shower module
- -"Eight Inch Tile" wall finish, white (standard) -Integral full wood backing for strength and unlimited accessory placement
- -Available in various threshold heights
- -On all threshold heights 1-1/4" or shorter, no mud set is required and an anchoring adhesive kit is supplied
- -On all threshold heights 1-1/2" or taller, no mud set is required

*OTHER THRESHOLD HEIGHTS AVAILABLE UPON REQUEST

UNIT THRESHOLD

	11210111	11210111
MODEL#	Υ	Z*
5LES26333A75B.V2	81-1/4"	3/4" MIN.
5LES263333A2B.V2	82-1/2"	2" MAX.

* - SEE BACK FOR DETAIL SECTIONS

PRODUCT SPECIFICATIONS:

ASSEMBLY VIEW - N.T.S.

-Multi-piece shower module shall be constructed of gelcoat/fiberglass with full integral plywood backing -Rough-In: Stud opening +1/4" -0" Nominal Dimensions.

C.S.I. FORMAT SPECIFICATION TEXT AVAILABLE

PRODUCT INFORMATION:

-Accessories: Factory installed, unless prone to damage during installation/shipping. Polished chrome/satin stainless standard, others available. -Colors: White as standard, others to match any major fixture manufacturer, also available with sprayable solid surface in many colors

-Custom curb heights, other than shown, are available (between min. and max.)

OPTIONAL ACCESSORIES:

FRONT ELEVATION - SCALE: 3" = 1'-0"

INSTALLED BY OTHERS:

-Seat, folding

-Grab bar -Soap dish

-Mixing valve, pressure-balancing, lever handle, pre-plumbed tree to supply elbow

-Curtain rod brackets

-Curtain and rod

-T-shaped WaterStopper kit

-Semi-permanent threshold adapter

-No-caulk brass drain

CODES:

Designed and manufactured in compliance with the following standards and codes:

-ANSI Z124.2 Standards for Plastic Showers
-ADA Accessibility Guidelines for Buildings an

-ADA Accessibility Guidelines for Buildings and Facilities

-ANSI A117.1 A - Accessible and Usable Buildings and Facilities

-ANSI A117.1 B - Accessible and Usable Buildings and Facilities

-IPC International Plumbing Code

-UPC Uniform Plumbing Code

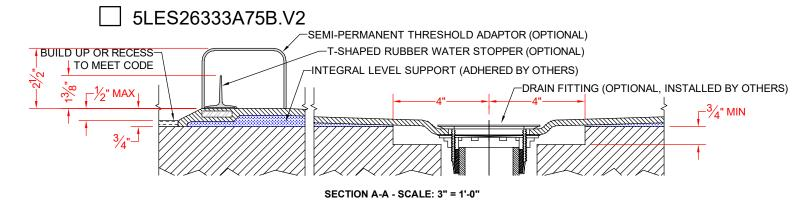
NOTICE OF LIMITATION:

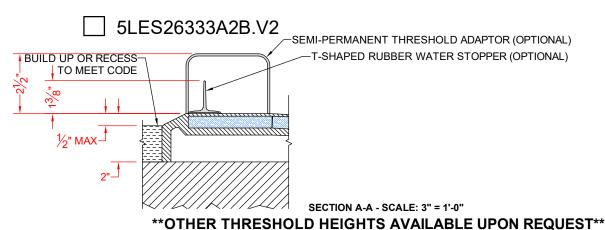
-Recess floor as needed to meet code -Adhere to floor as required

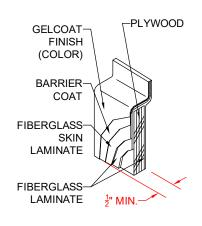


We reserve the right to make revisions without notice in the design of fixtures or in packaging unless this right has specifically been waived at the time the order is accepted.

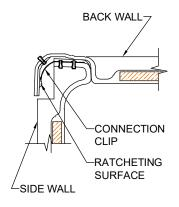
page 1 of 2



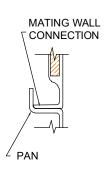




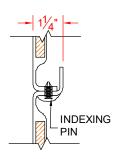
DETAIL CS - SCALE: N.T.S. CROSS SECTION DETAIL



DETAIL CD - SCALE: 3" = 1'-0"
CORNER DETAIL



DETAIL PJ - SCALE: 3" = 1'-0"
PAN JOINT DETAIL



DETAIL WJ - SCALE: 3" = 1'-0"
WALL JOINT DETAIL

