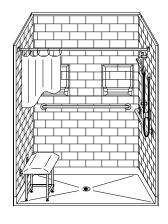
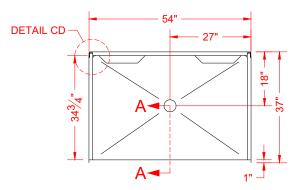
## MODEL: 5LBS5436B75T.V2\*

#### \*ALL ACCESSORIES OPTIONAL

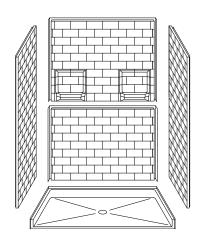
### BARRIER FREE

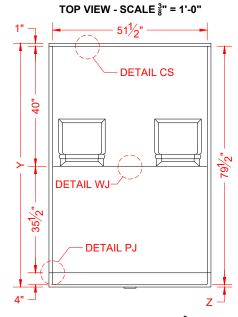






PERSPECTIVE VIEW - N.T.S.





Features:

- -Molded, five-piece gelcoat/fiberglass shower module
- -"Subway Tile", 4" x 8" simulated tile wall finish, white (standard)
- -Integral full wood backing for strength and unlimited accessory placement
- -Available in various threshold heights
- -On all threshold heights 1-1/4" or shorter, no mud set is required and an anchoring adhesive kit is supplied
- -On all threshold heights 1-1/2" or taller, no mud set is required

UNIT HRESHOLD HEIGHT

MODEL # Y Z\*

5LBS5436B75T.V2 81-1/4" 3/4" MIN
5LBS5436B2T.V2 82-1/2" 2" MAX

ASSEMBLY VIEW - N.T.S.

FRONT ELEVATION - SCALE: 3 = 1'-0"

\* - SEE BACK FOR DETAIL SECTIONS

#### PRODUCT SPECIFICATIONS:

-Multi-piece shower module shall be constructed of gelcoat/fiberglass with full integral plywood backing -Rough-In: Stud opening +1/4" -0" Nominal Dimensions.

#### C.S.I. FORMAT SPECIFICATION TEXT AVAILABLE

#### PRODUCT INFORMATION:

- -Accessories: Polished chrome/satin stainless standard, others available.
- -Colors: White as standard, others to match any major fixture manufacturer, also available with sprayable solid surface in many colors
- -Custom curb heights, other than shown, are available (between min. and max.)

#### **OPTIONAL ACCESSORIES:**

#### INSTALLED BY OTHERS:

- -Grab bar
- -Seat, folding
- -Mixing valve, pressure balanced, lever handle, preplumbed tree to supply elbow
- -Curtain and rod
- -T-Shaped rubber WaterStopper kit
- -Semi-permanent threshold adaptor
- -No-caulk brass drain

#### CODES:

Designed and manufactured in compliance with the following standards and codes:

-ANSI Z124.2 Standards for Plastic Showers -UPC / IPC compliant when in accordance with Section 408.5 (UPC, 2021).

#### NOTICE OF LIMITATION:

-Adhere to floor as required

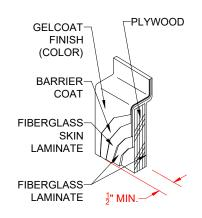


We reserve the right to make revisions without notice in the design of fixtures or in packaging unless this right has specifically been waived at the time the order is accepted.

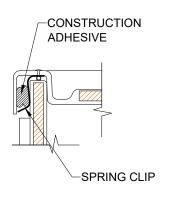
# SEMI-PERMANENT THRESHOLD ADAPTOR (OPTIONAL) T-SHAPED RUBBER WATER STOPPER (OPTIONAL) INTEGRAL LEVEL SUPPORT (ADHERED BY OTHERS) DRAIN FITTING (OPTIONAL, INSTALLED BY OTHERS) SECTION A-A - SCALE: 3" = 1'-0"

## SEMI-PERMANENT THRESHOLD ADAPTOR (OPTIONAL) T-SHAPED RUBBER WATER STOPPER (OPTIONAL)

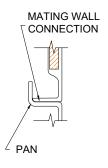
## SECTION A-A - SCALE: 3" = 1'-0" \*\*OTHER THRESHOLD HEIGHTS AVAILABLE UPON REQUEST\*\*



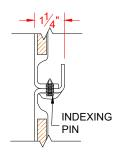
DETAIL CS - SCALE: N.T.S. CROSS SECTION DETAIL



DETAIL CD - SCALE: 3" = 1'-0"
CORNER DETAIL



DETAIL PJ - SCALE: 3" = 1'-0"
PAN JOINT DETAIL



DETAIL WJ - SCALE: 3" = 1'-0"
WALL JOINT DETAIL

