

WWW.EZABLE.COM



EZA4836 R P1 B

OD: 48" x 37" x 78"

Enclosure: up to 45.75" x 72.75" Threshold: 7/8" Change of Level*

Handed By: Center Drain

Weight: 426

Load Factor: 2.66

Truck Load Factor: .66

* Change of Level Threshold has a manageable 1/4" vertical rise to easily coordinate with minimum finished flooring.



AVAILABLE
Package Accessories
Listed On
Page 2

48 X 36 Multi-Piece Shower

A PP LIC ATION S

Residential Home Modifications & Commercial Facility Renovations

Shower Features

- W hite Premium Marine-Grade G elcoat
- 8" x 8" Tile Pattern
- Four or Five Piece Remodeling Shower
- Self-Supporting & Pre-leveled EasyBase Shower Base (Barrier Free units only)
- Shower Door Friendly
- Thirty Year Warranty
- In Stock for Rapid Delivery
- · Accessories are Optional

C ODE C OMPLIANCE

IPC, UPC, ANSI Z 124.2, NAHB, HUD, FHA

SAFETY FEATURES

- Plywood Reinforced Walls -For Placing Grab Bars & Seats Anywhere!
- Barrier Free or Easy Step Dam
- Grip Sure Floor

CONTRACTOR FRIENDLY FEATURES

- Installs from the Front
- Integral Self-Locating Metal Guide Pins
- · Precision Fit Seams
- Seam Becomes Grout-Line
- Base Requires No Mudset Required (Barrier Free units only)
- Compact, Durable Individual Carton Packaging for Easy Handling at the Jobsite
- Heavy Duty Crating protects product in transit.

30 YEAR LIMITED WARRANTY THE NEW STANDARD IN QUALITY

Where Warranty meets quality is

where you find EZ Able.

Uncommon in the industry, all our

RBS showers and shower pans are

offered with an unprecedented 30 year

limited warranty.



EZA4836 R P1 B

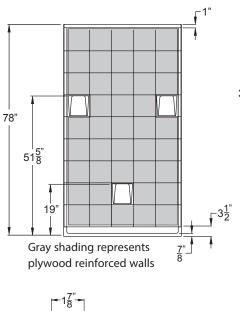
OD: 48" x 37" x 78"

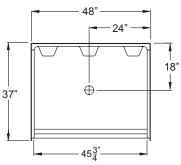
Enclosure: up to 45.75" x 72.75" Threshold: 7/8" Change of Level*

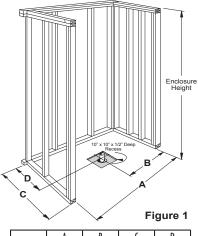
DRAIN: Center Drain

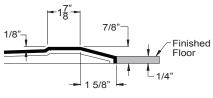
* Change of Level Threshold has a manageable 1/4" vertical rise to easily coordinate with

minimum finished flooring.









4836 4P 48 1/4" 24 1/8" 37 1/4" 18 1/8"

PACKAGING DETAILS





- Compact, Durable Carton Packaging for Easy Handling
- ·Ships LTLTruck in four business days for orders of two or less.
- •For orders of two or more, call customerservice for lead times.
- Accessories are shipped loose for field installation.

AVAILABLE PACKAGE ACCESSORIES SHIPPED LOOSE

1 - SEAT INVISIA - WS-18-WD-PCG

Depth from wall (when folded): 3 inches. Frame Material: Aluminum. Weight Capacity: 450lbs

Decorative Grab Bars

- 1- Invisia INV-SD-CP
- 1 Invisia INV-SD-CRP

Additional Loose Accessories

- 1 Anti-Scald Valve -Chrome
- 1 Slide Bar / Hand Held Shower
- 1 Anti-Bacterial Nylon Weighted Curtain (Off-White)
- 1 Collapsible Dam White
- 1 Caulkless Drain -Stainless Steel
- 1 Curtain Rod -Stainless Steel



CUSTOMER SERVICE

877.392.2531

1420 Trade Centre Dr. Traverse City, MI 49696 www.ezable.com

